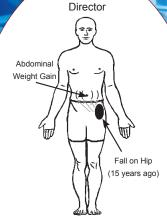
Quantum Reflex Analysis SM

The 21st Century Technique to promote Quantum Health

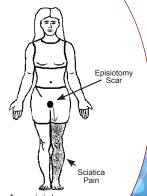
QRASM Can Help!

Examples of body reflexes that need help:

55-Year-Old Sales



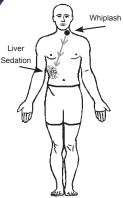
A previous fall on the hip area (15 years ago) is reflexing to the abdominal area, promoting excess abdominal weight 42-Year-Old Housewife



An episiotomy scar (from 15 years ago) is reflexing to left leg, promoting pain. Experience
Quantum Health

through QRASM

20-Year-Old Student



Weak neck area from previous car accident (5 years ago) reflexing to liver area, promoting allergic-like reactions What reflexes do <u>you</u> have?

Ask your practitioner how

Quantum Reflex AnalysisSM

What is QRASM?

Quantum Reflex AnalysisSM

What if your body could talk to you and tell you exactly what it needed to be healthy? Would it tell you that you need specific nutritional support? A different diet? Certain detox procedures?

Yes, your body can "talk" to you through the amazing biocommunication technique of QRASM (Quantum Reflex AnalysisSM).

QRASM is a highly effective system of testing the bioenergetic status of the body's key organ and gland control points using a university-proven muscle testing technique of medically accepted reflex points.

In just one session, your practitioner can test many of your body's key points to provide an overall assessment at the quantum level and thus, provide you with precision-tested nutrients, nutritional formulas and recommendations – precisely specific to you.

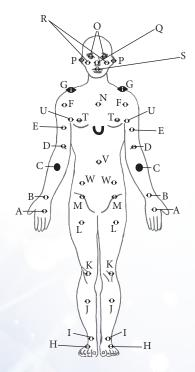


Transform your health through QRASM

How Can QRASM Help Me?

QRASM is an effective and exciting way of communicating with your body and its specific needs – *unlike* any other healthcare technique on the planet. Your practitioner can use QRASM to quickly pinpoint your areas of nutritional deficiency, determine precise nutrients or formulas and the exact amounts needed to support optimal nutritional resonance for each specific organ or gland control point that was tested.

When these advanced techniques are used, your body can offer a wealth of bio-information that can allow your practitioner to determine the best clinical solutions for you that have the greatest beneficial impact on your health. The ultimate goal is to support your body's best structure and function for optimal health and longevity.



Key Points Often Tested in a QRASM Session

What Can I Expect in a QRASM Session?

During a QRASM session, your practitioner will test key organ/gland reflex points on the surface of your body to determine their status in order to make specific recommendations for you, including customized nutritional supplements. During the session, you may remain fully clothed while you are comfortably standing or seated.

To test you, your practitioner will ask you to create an "O-Ring" position with the fingers on one hand. With your other hand, your practitioner will ask you to place your fingers directly on key organ and gland control points of your body. Next, your practitioner will test each of these points using classic QRASM O-Ring testing methods. This technique is simple, painless, easy to perform and requires no special effort on your part. In fact, it is a pleasure to receive a QRASM exam!

Once your practitioner has determined which control points need help, they will then test nutrients or formulas to find the "exact" match – the one that makes a point that tested "off" to test "on" again. It is truly body biocommunication at its best. In the hands of a skilled QRASM practitioner, you may find that you receive many new insights into how your body works as it communicates its needs and preferences through the language of QRASM.

Where Can Learn More?

Please feel free to ask your healthcare practitioner more about the phenomenal technique of QRASM. The best way to appreciate QRASM is to experience it! Make an appointment now to dive into the depths of QRASM for a rewarding clinical experience. May your health soar to new heights and may you enjoy life at its best with QRASM!